

**date** 05/03/2013

page 1 of 3

MODEL: CSS-0575A-SMT | DESCRIPTION: MAGNETIC BUZZER TRANSDUCER

#### **FEATURES**

- · small form factor
- low profile
- externally driven



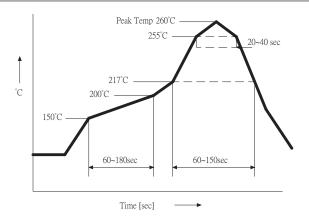


#### **SPECIFICATIONS**

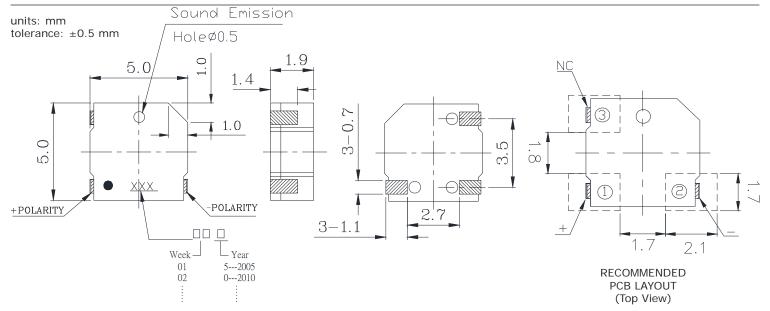
| conditions/description   | min  | typ  | max  | units  |
|--|--|--|--|--|
| Vo-p   |  | 3  |  | Vo-p   |
|  | 2  |  | 4  | Vo-p   |
| at rated voltage, 4,000 Hz square wave, ½ duty                   |  |  | 110  | mA   |
|  |  | 4,000  |  | Hz   |
| at 10 cm (A-weight), rated voltage, 4,000 Hz square wave, ½ duty | 75   |  |  | dBA  |
|  | 9  | 12   | 15   | Ω  |
| 5 x 5 x 1.9  |  |  |  | mm   |
|  |  | 0.2  |  | g  |
| L.C.P. (black)   |  |  |  |  |
| SMT type (Sn plating)  |  |  |  |  |
|  | -30  |  | 70   | °C   |
|  | -40  |  | 80   | °C   |
| yes  |  |  |  |  |
|  | at rated voltage, 4,000 Hz square wave, ½ duty  at 10 cm (A-weight), rated voltage, 4,000 Hz square wave, ½ duty  5 x 5 x 1.9  L.C.P. (black)  SMT type (Sn plating) | at rated voltage, 4,000 Hz square wave, ½ duty  at 10 cm (A-weight), rated voltage, 4,000 Hz square wave, ½ duty  75  5 x 5 x 1.9  L.C.P. (black)  SMT type (Sn plating)  -30  -40 | Vo-p 3  at rated voltage, 4,000 Hz square wave, ½ duty  4,000  at 10 cm (A-weight), rated voltage, 4,000 Hz square wave, ½ duty  75  9 12  5 x 5 x 1.9  0.2  L.C.P. (black)  SMT type (Sn plating)  -30  -40 | Vo-p       3         at rated voltage, 4,000 Hz square wave, ½ duty       110         4,000       4,000         at 10 cm (A-weight), rated voltage, 4,000 Hz square wave, ½ duty       75         9       12       15         5 x 5 x 1.9       0.2         L.C.P. (black)       0.2         SMT type (Sn plating)       -30       70         -40       80 |

#### **SOLDERABILITY**

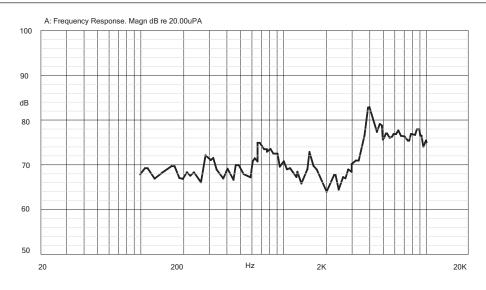
| parameter        | conditions/description    | min | typ | max | units |
|------------------|---------------------------|-----|-----|-----|-------|
| reflow soldering | see reflow solder profile |     |     | 260 | °C    |



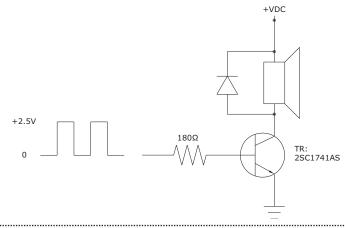
## **MECHANICAL DRAWING**



# FREQUENCY RESPONSE CURVE



## **MEASUREMENT METHOD**



#### **REVISION HISTORY**

| rev. | description   | date       |
|------|---|------------|
| 1.0  | initial release   | 07/16/2010 |
| 1.01 | updated part number, added TR package option, applied new spec template | 05/03/2013 |

The revision history provided is for informational purposes only and is believed to be accurate.



**Headquarters** 20050 SW 112th Ave. Tualatin, OR 97062 **800.275.4899** 

Fax 503.612.2383 **cui**.com techsupport@cui.com

CUI offers a one (1) year limited warranty. Complete warranty information is listed on our website.

CUI reserves the right to make changes to the product at any time without notice. Information provided by CUI is believed to be accurate and reliable. However, no responsibility is assumed by CUI for its use, nor for any infringements of patents or other rights of third parties which may result from its use.