

# MC12015 MC12016 MC12017

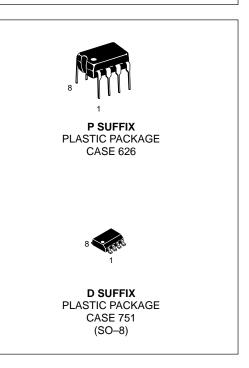
# **Dual Modulus Prescaler**

The MC12015, MC12016 and MC12017 are dual modulus prescalers which will drive divide by 32 and 33, 40 and 41, and 64 and 65, respectively. An internal regulator is provided to allow these devices to be used over a wide range of power–supply voltages. The devices may be operated by applying a supply voltage of 5.0 Vdc  $\pm$ 10% at Pin 7, or by applying an unregulated voltage source from 5.5Vdc to 9.5 Vdc to Pin 8.

- 225 MHz Toggle Frequency
- Low–Power 7.5 mA Maximum at 6.8 V
- Control Input and Output Are Compatible With Standard CMOS
- Connecting Pins 2 and 3 Allows Driving One TTL Load
- Supply Voltage 4.5 V to 9.5 V

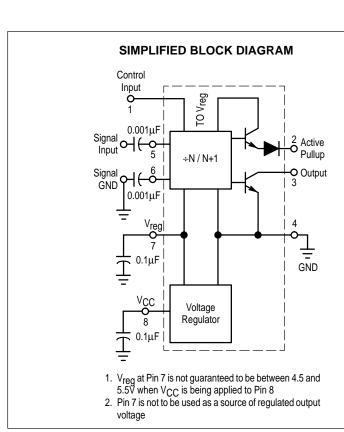
# MECL PLL COMPONENTS DUAL MODULUS PRESCALER

SEMICONDUCTOR TECHNICAL DATA



#### **ORDERING INFORMATION**

Device	Operating Temperature Range	Package
MC12015D		
MC12016D		SO-8
MC12017D		
MC12015P	$T_A = -40^\circ$ to $+85^\circ$ C	
MC12016P		Plastic
MC12017P		



## MC12015 MC12016 MC12017

#### MAXIMUM RATINGS [tblhead]

Rating	Symbol	Value	Unit
Regulated Voltage, Pin 7	V <sub>reg</sub>	8.0	Vdc
Power Supply Voltage, Pin 8	Vcc	10	Vdc
Operating Temperature Range	TA	-40 to +85	°C
Storage Temperature Range	T <sub>stg</sub>	-65 to +175	°C

NOTE: ESD data available upon request.

## **ELECTRICAL CHARACTERISTICS** (V<sub>CC</sub> = 5.5 to 9.5 V; V<sub>reg</sub> = 4.5 to 5.5 V; T<sub>A</sub> = -40 to 85°C, unless otherwise noted.)

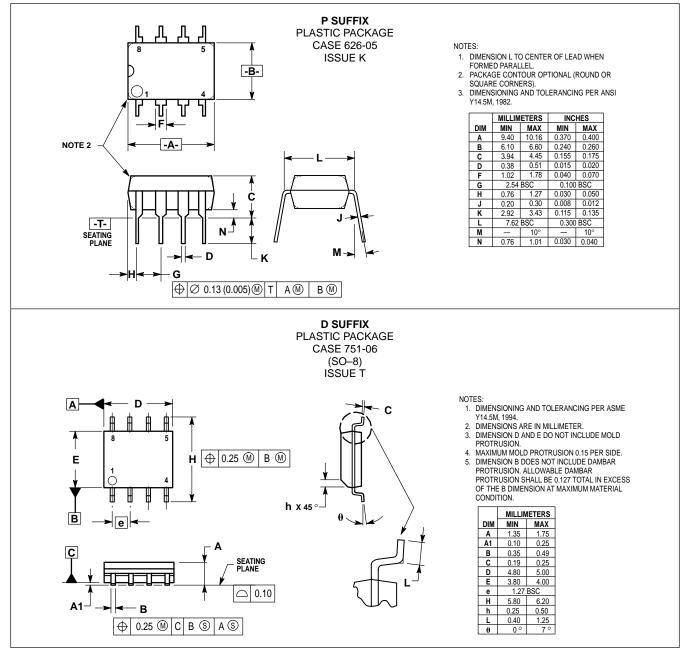
Characteristic	Symbol	Min	Тур	Max	Unit
Toggle Frequency (Sine Wave Input)					MHz
	fmax	225	-	-	
	fmin	-	-	35	
Supply Current	ICC	-	6.0	7.8	mA
Control Input HIGH (+32, 40 or 64)	VIH	2.0	-	-	V
Control Input LOW (÷33, 41 or 65)	VIL	-	-	0.8	V
Output Voltage HIGH (I <sub>source</sub> = 50µA) [Nofe 1]	VOH	2.5	-	-	V
Output Voltage LOW (Isink = 2mA) [Note 1]	VOL	_	_	0.5	V
Input Voltage Sensitivity	Vin				mVpp
35 MHz		400	-	800	
50 to 225 MHz		200	-	800	
PLL Response Time [Notes 2 and 3]	<sup>t</sup> PLL	_	_	t <sub>out</sub> to 70	ns

**NOTES:** 1. Pin 2 connected to Pin 3.

Pin 2 connected to Pin 3.
 tpLL = the period of time the PLL has from the prescaler rising output tranistion (50%) to the modulus control input edge transition (50%) to ensure proper modulus selection.
 t<sub>out</sub> = period of output waveform.

### MC12015 MC12016 MC12017

### **OUTLINE DIMENSIONS**



### MC12015 MC12016 MC12017

Motorola reserves the right to make changes without further notice to any products herein. Motorola makes no warranty, representation or guarantee regarding the suitability of its products for any particular purpose, nor does Motorola assume any liability arising out of the application or use of any product or circuit, and specifically disclaims any and all liability, including without limitation consequential or incidental damages. "Typical" parameters which may be provided in Motorola data sheets and/or specifications can and do vary in different applications and actual performance may vary over time. All operating parameters, including "Typicals" must be validated for each customer application by customer's technical experts. Motorola does not convey any license under its patent rights nor the rights or other applications intended to support or sustain life, or for any other application in which the failure of the Motorola product could create a situation where personal injury or death may occur. Should Buyer purchase or use Motorola products for any such unintended or unauthorized application, Buyer shall indemnify and hold Motorola and its officers, employees, subsidiaries, affiliates, and distributors harmless against all claims, costs, damages, and expenses, and reasonable attorney fees arising out of, directly or indirectly, any claim of personal injury or death associated with such unintended or unauthorized use, even if such claim alleges that Motorola was negligent regarding the design or manufacture of the part. Motorola and (*M*) are registered trademarks of Motorola, Inc. is an Equal Opportunity/Affirmative Action Employer.

#### How to reach us:

USA/EUROPE/Locations Not Listed: Motorola Literature Distribution; P.O. Box 5405, Denver, Colorado 80217. 1–303–675–2140 or 1–800–441–2447

#### Customer Focus Center: 1-800-521-6274

 Mfax™: RMFAX0@email.sps.mot.com
 - TOUCHTONE 1–602–244–6609

 Motorola Fax Back System
 - US & Canada ONLY 1–800–774–1848

 - http://sps.motorola.com/mfax/

HOME PAGE: http://motorola.com/sps/



ASIA/PACIFIC: Motorola Semiconductors H.K. Ltd.; 8B Tai Ping Industrial Park, 51 Ting Kok Road, Tai Po, N.T., Hong Kong. 852–26629298

JAPAN: Nippon Motorola Ltd.: SPD, Strategic Planning Office, 141,

4-32-1 Nishi-Gotanda, Shagawa-ku, Tokyo, Japan. 03-5487-8488

 $\Diamond$ 

Mfax is a trademark of Motorola, Inc.

This datasheet has been download from:

www.datasheetcatalog.com

Datasheets for electronics components.