

# ULTRA LOW DISTORTION MICROPROFILE SMD LINE MATCHING TRANSFORMER

P3181

#### **Features**

- \* Surface Mount
- \* Lead-free (Pb-free)
- \* Ultra low distortion
- \* 7mm seated height
- Vacuum encapsulated
- \* IEC 60950 and UL 60950 certified
- \* UL Recognized Component

# **Applications**

- \* V.90 and V.92 (56kbps) modems
- \* Portable computers
- \* Fax/Modems

# **DESCRIPTION**


P3181 is an ultra-low distortion microprofile transformer for applications where high performance and safety isolation to international standards are required in an extremely small case size.

Designed specifically as a surface mount device, the P3181 features a 7mm seated height and is offered in the same package as the now familiar P2781 and P3081. The part is completely lead-free and suitable for lead-free and conventional placement and reflow.

Despite the subminiature size, the performance is superior to that of much larger components. The P3181 offers reinforced insulation, is ideal for data communications at very high data rates whilst capable of being matched to both  $600\Omega$  and complex impedance telephone lines.

P3181 incorporates innovative features (patents applied for) which enable data rates of 56kbps to be achieved.

P3181 is certified to IEC 60950 and UL 60950. P3181 is a UL Recognized Component, and is supported by an IEC CB Test Certificate.





# **SPECIFICATIONS**

# **Electrical**

At T = 25°C and as circuit Fig. 1 unless otherwise stated.

Parameter	Conditions	Min	Тур	Max	Units
Frequency response	30Hz - 4kHz	-	-	±0.2	dB
Return Loss	200Hz - 4kHz	16	-	-	dB
Third Harmonic Distortion (1) (3)	150Hz -10dBm in line	-	-90	-	dBm
Balance	DC - 5kHz Method TG25	80	-	-	dB
Voltage Isolation <sup>(2)</sup>	50Hz DC	3.88 5.5	-	-	kVrms kV
Operating range: Functional Storage <sup>(4)</sup> Humidity	Ambient temperature	-25 -40 -	- - -	+85 +125 95	℃ ℃ %R.H.

#### **Notes**

- 1. Third harmonic typically exceeds other harmonics by 10dB.
- 2. Components 100% tested at 6.5 kVDC.
- Caution: Passing DC through windings will permanently increase distortion.
   Telephone line current, etc. must be diverted using semiconductor line hold circuit.
- Excludes shipping materials. Components are dry packed and sealed as shipped. Handle in accordance with IPC/JEDEC J-STD-033A procedure for components classified as IPC/JEDEC J-STD-020B Level 5a.

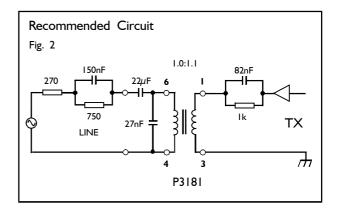


# MATCHING RECOMMENDATIONS

#### $600\Omega$ MATCH AND DISTORTION TEST CIRCUIT

# Recommended Circuit Fig. 1 LINE 27nF 6 4 3 P3181

#### **EUROPEAN CTR21 COMPLEX MATCH**



#### Note - Fig. 1:

Typical distortion: excite from line at 150Hz to yield -10dBm @ 150Hz at line terminals.

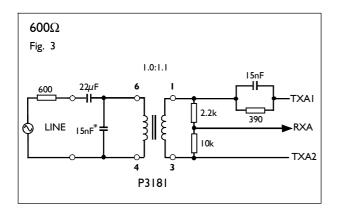
Typical THD at line terminals will then be -90dBm (i.e. -80dBc).

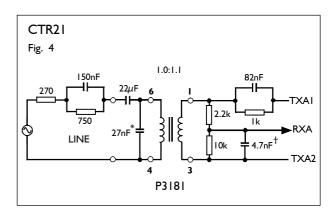
For signals received from the line, the signal level present between terminals 1 and 3 of the transformer will be approximately 6dB below the signal sustained at the line terminals.

#### Note - Figs. 1 and 2:

As line side components ( $22\mu F$ , 27nF) are common to both  $600\Omega$  and complex matches, switching between matches can be performed solely on equipment side.

When driven from a balanced (differential) TX drive with unbalanced (single-ended) high impedance recever, the following modifications can assist in giving good transhybrid loss (typically better than 18 dB across voiceband):





<sup>\*</sup> If components on line side to be unchanged for  $600\Omega/CTR21$ , compromise on 22nF.

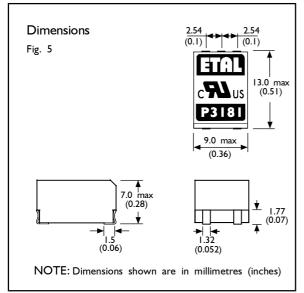
# Note - Figs. 1, 2, 3 and 4:

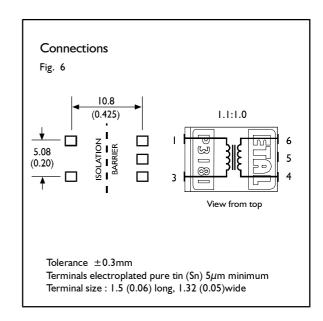
As P3181 transformer has a non-unity turns ratio, orientation in circuit should be observed

<sup>† 4.7</sup>nF can also be fitted on  $600\Omega$  circuit with only minor degradation.



# CONSTRUCTION





Dimensions shown are in millimetres (inches).

Geometric centres of outline and pad grid coincide within a tolerance circle of 0.3mmØ.

Observe correct orientation in circuit.

# **ABSOLUTE MAXIMUM RATINGS**

(Ratings of components independent of circuit).

Short term isolation voltage (2s)		4.6 kVrms,	
		6.5kVD0	2
DC current		100μΑ	
Storage tempe	-40°C to		
		+125°C	
Soldering temp	perature		
Profile peak -	either	260°C	10s
	or	250°C	30s
	or	240°C	60s

# **INTELLECTUAL PROPERTY RIGHTS**

ETAL, P3181, P3081 and P2781 are Trade Marks of Profec Technologies Ltd.

The Trade Mark ETAL is registered at the UK Trade Marks Registry.

Profec Technologies Ltd. is the owner of the design right under the Copyright Designs and Patents Act 1988 and no rights or licences are hereby granted or implied to any third party.

P3181 and its associated circuit embodiment are patented.

Australia Patent No. 752951 Singapore Patent No. 77762 Other parents pending.

© 1998 - 2003 Profec Technologies Ltd. Reproduction prohibited.



# SAFETY

Manufactured from materials conforming to flammability requirements of UL94V-0.

Distance through reinforced insulation 0.4mm minimum.

Creepage and clearances in circuit are 7mm minimum where PCB pads do not exceed 3mmØ. Construction complies with IEC 60950-1, EN 60950-1 and UL 60950-1, reinforced insulation, 250Vrms maximum working voltage.

# CERTIFICATION

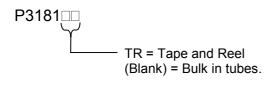
Certified by BSI to IEC 60950 Third Edition (1999) (IEC CB Test Certificate No. GB592W) sub-clauses 1.5, 1.5.1, 1.5.2, 2.9, 2.9.1, 2.9.2, 2.9.3, 2.9.4, 2.9.5, 2.10, 2.10.1, 2.10.2, 2.10.3, 2.10.3.1, 2.10.3.2, 2.10.4, 2.10.5, 2.10.5.1, 2.10.7, 2.10.8, 4.7, 4.7.3, 4.7.3.1, 4.7.3.4, (Flammability Class V-0) ,5.2, 5.2.1, and 5.2.2 for a maximum working voltage of 250Vrms, nominal mains supply voltage not exceeding 250Vrms and a maximum operating temperature of +85°C in Pollution Degree 2 environment, reinforced insulation.

Recognized under the Component Recognition Program of Underwriters Laboratories Inc. to US and Canadian requirements CAN/CSA C22.2 No. 60950-1-03/UL60950-1, First Edition, based on IEC 60950-1, First Edition, maximum working voltage 250Vrms, Pollution Degree 2, reinforced insulation.

UL File number E203175.

Additionally, Profec Technologies certifies all transformers as providing voltage isolation of 3.88kVrms, 5.5kV DC minimum. All shipments are supported by a Certificate of Conformity to current applicable safety standards.

# ORDERING CODE



Carrier tape width 24mm, 600 parts per 13" reel.

Patented







Profec Technologies Ltd., 10 Betts Avenue, Martlesham Heath, Ipswich, IP5 3RH, England Telephone: +44 (0) 1473 611422 Fax: +44 (0) 1473 611919

Website: www.profec.com Email: info@profec.co.uk sales@profec.com