# Miniature connectors



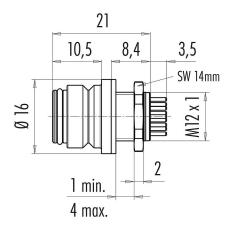
Product description Snap-In IP67 female panel mount connector, Contacts: 3, unshielded, solder, IP67, VDE

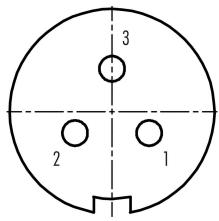
Area Snap-In IP67 series 720 Order number 99 9108 00 03

## Illustration

### **Scale drawing**

### **Contact arrangement (Plug-in side)**







You can find the component part drawing and assembly instructions on the next page.

#### **Technical data**

### **General features**

Order number	99 9108 00 03
Connector design	female panel mount connector
Version	connector female straight
Connector locking system	snap
Termination	solder
Degree of protection	IP67
Cross-sectional area	max. 0.75 mm² / max. AWG 18
Temperature range from/to	-25 °C / 85 °C
Mechanical operation	> 500 Mating cycles
Weight (g)	5.519
Customs tariff number	85369010

## **Electrical parameters**

Rated voltage	250 V
Rated impulse voltage	2500 V
Rated current (40 °C)	7 A
Insulation resistance	$\geq 10^{10} \Omega$
Pollution degree	2
Overvoltage category	II
Insulating material group	II
EMC compliance	unshielded

# Miniature connectors



Product description Snap-In IP67 female panel mount connector, Contacts: 3, unshielded, solder, IP67, VDE

Area Snap-In IP67 series 720 Order number 99 9108 00 03

#### Material

Housing material	PA
Contact body material	PA (UL94 V-0) black
Contact material	CuSn (bronze)
Contact plating	Au (gold)
REACH SVHC	CAS 7439-92-1 (Lead)
SCIP number	accff1b8-fac5-4ce2-a73e-ced4ba48a9d6

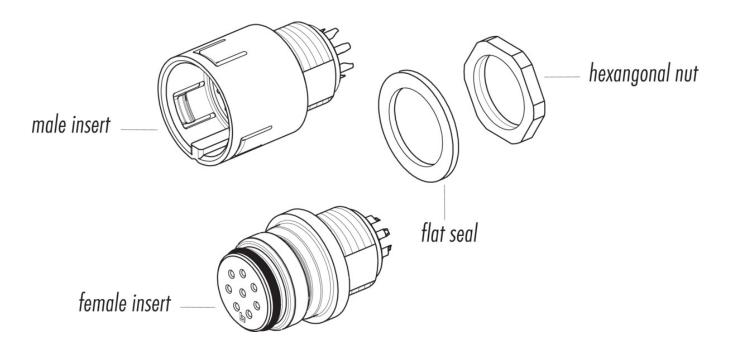
### Authorization/approvals

Approvals	VDE
-----------	-----

#### Classifications

eCl@ss 11.1	27-44-01-02
ETIM 7.0	EC002635

### **Component part drawing**



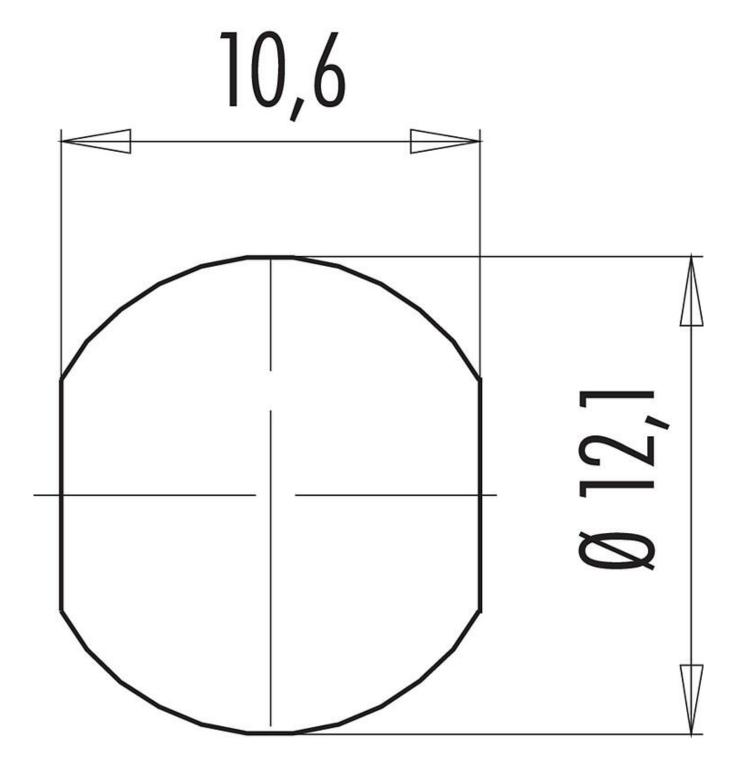
# Miniature connectors



Product description Snap-In IP67 female panel mount connector, Contacts: 3, unshielded, solder, IP67, VDE

Area Snap-In IP67 series 720 Order number 99 9108 00 03

### **Assembly instructions / Panel cut-out**



## Miniature connectors



Product description Snap-In IP67 female panel mount connector, Contacts: 3, unshielded, solder, IP67, VDE

Area Snap-In IP67 series 720 Order number 99 9108 00 03

### **Security notices**

The connector must not be plugged or unplugged under load. Non-observance and improper use can result in personal injury.

The connectors have been developed for applications in plant engineering, control and electrical equipment construction. The user is responsible for checking whether the connectors can also be used in other areas of application.

Plug connectors with enclosure protection IP 67 and IP 68 are not suitable for use under water. When used outdoors, the plug connectors must be protected separately against corrosion. For further information on the IP protection classes, please refer to the "Technical Information" download centre.