

# HIGH CURRENT MOLDED POWER INDUCTOR

# P7636 Family

### **Features**

- Lead free (Pb-free)
- RoHS compliant
- Very low DC resistance
- Very high current rating
- Low profile
- Flat top for pick & place
- Shielded

# **Applications**

Energy storage choke for DC/DC Converters

- VRM modules
- **POL Converters**

### DESCRIPTION

The P7636 family comprises of very high current shielded power choke coil in low profile size.

The products self-leaded construction consist of ferrite core and helical coil from enamel-coated copper wire.

The range covers inductance values from  $0.33\mu H$  to  $10\mu H$ , and provides compact solutions for high power applications with saturation currents ranging between 16 A to 80 A.

The P7636 family is compliant with RoHS Directive 2002/95/EC and suitable for lead-free and conventional placement and reflow.





# **PRODUCT DATA SHEET**



# P7636

### **SPECIFICATIONS**

### **ELECTRICAL**

Part No.	Inductance (μH) L <sub>0</sub>	I <sub>sat</sub> ( A ) Typ.	DCR (mΩ)	Height
P7636-1205-R33M	0,33	80	0,70	4,80
P7636-1205-R47M	0,47	65	0,86	4,80
P7636-1205-R56M	0,56	55	1,00	4,80
P7636-1205-R68M	0,68	54	1,40	4,80
P7636-1205-1R0M	1,00	50	1,85	4,80
P7636-1205-1R5M	1,50	48	2,80	4,80
P7636-1205-1R8M	1,80	40	4,00	4,80
P7636-1205-2R2M	2,20	32	4,20	4,80
P7636-1205-3R3M	3,30	32	6,80	4,80
P7636-1205-4R7M	4,70	27	11,40	4,80
P7636-1205-5R6M	5,60	21	12,30	4,80
P7636-1205-6R8M	6,80	21	14,50	4,80
P7636-1205-8R2M	8,20	18	16,80	4,80
P7636-1205-100M	10,00	16	21,40	4,80

### Notes:

a) Test Freq. : 100KHz/ 1V b) Ambient Temp. : 25 ℃

c) Operating Temp. : -40  $^{\circ}$ C to +125  $^{\circ}$ C d) Storage Temp. : -10  $^{\circ}$ C to +40  $^{\circ}$ C

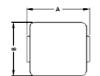
e) Humidity Range. : 50~60% RH (Product without taping)

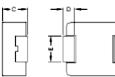
f) Heat Rated Current (Irms) will cause the coil temperature rise approximately  $\Delta t$  of 40 °C. (keep 1min)

g) Saturation Current (Isat 1) will cause L0 to drop 20% typical. (keep quickly)

h) Part Temperature (Ambient+Temp.Rise): Should not exceed 125 °C under worst case operating conditions.

# CONSTRUCTION







Recommended PC Board Pattern

Α	В	С	D	E
13,5±0,5	12,5±0,3	4,8±0,2	2,3±0,3	4,7±0,3

Unit: mm

### MARKING

- Product Code (Height code + Inductance code)
- Manufacturing Date Code

# P7636



### SPECIFICATIONS

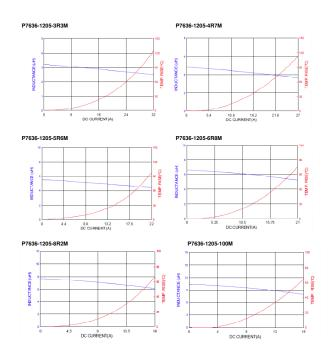
# P7636-1205-R6M P7636-1205-R6M

### P7636

## SPECIFICATIONS

### CHARACTERISTIC CURVES

DC CURRENT(A)



# **PRODUCT DATA SHEET**

### P7636

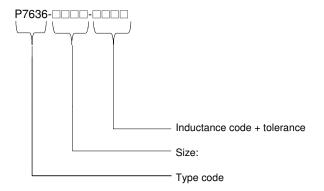


### **SPECIFICATIONS**

### CHARACTERISTIC CURVES

- a) The inductance vs. current and temperature characteristic curves presented are typical values
- b) The inductance vs. current curves are generated by measuring inductors at 25°C ambient temperature.
- c) Temperature rise is measured at an ambient temperature of 25°C. A current is applied for 8 minutes and temperature is measured when the point of the components temperature is stable using an infrared thermometer directed at the bottom surface of the component. No forced air cooling is applied.
- d) Temperature response need to be verified in specific applications and can only be carried out by the customer

### ORDERING CODE



NOTES:

Units are packed in tape and reel





ETAL Group AB, Box 39 162 11 Vällingby, Sweden
Telephone: +46 8 759 35 00 Fax: +46 8 759 3540
Website: www.etalgroup.com E-mail: sales.se@etalgroup.com