

MLP2012H2R2MT0S1

Applications	Commercial Grade
Feature	Multilayer Multilayer
	Shield Magnetic Shield
	Ferrite Core Ferrite Core
Series	MLP Series / MLP2012 Type
Status	Production



Size			
Length(L)	2.00mm +/-0.20mm		
Width(W)	1.25mm +/-0.20mm		
Thickness(T)	0.85mm +/-0.15mm		
Recommended Land Pattern (A)	0.80mm Nom.		
Recommended Land Pattern (B)	1.00mm Nom.		
Recommended Land Pattern (C)	1.20mm Nom.		

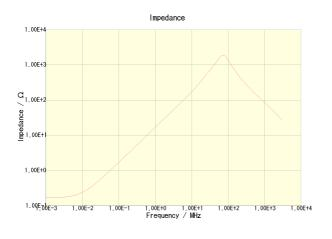
Electrical Characteristics			
Inductance	2.2uH +/-20% at 2MHz		
Rated Current (Temperature Rise) [Max.]	1A (40degC Rise)		
DC Resistance [Nom.]	150mΩ		
DC Resistance [Max.]	195mΩ		

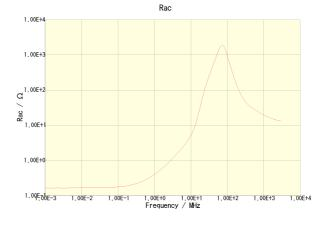
Other			
Operating Temp. Range (Including Self-Temp. Rise)	-40 to 125degC		
Soldering Method	Reflow, Iron Soldering		
AEC Q200	No		
Packing	Punched (Paper)Taping [180mm Reel]		
Package Quantity	4000Pcs Min.		
Weight	0.01g		

•This PDF document was created based on the data listed on the TDK Corporation website. •All specifications are subject to change without notice. **⊘TDK** Inductors(Coils)

MLP2012H2R2MT0S1

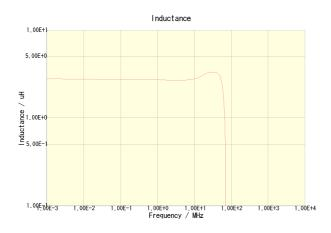
Characteristic Graphs (This is reference data, and does not guarantee the product's characteristics.)

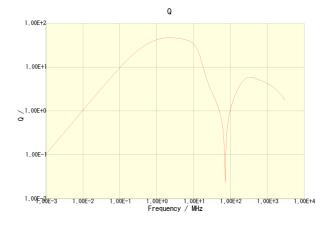




MLP2012H2R2MT0S1

MLP2012H2R2MT0S1





MLP2012H2R2MT0S1

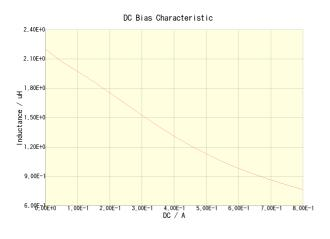
MLP2012H2R2MT0S1


•This PDF document was created based on the data listed on the TDK Corporation website. •All specifications are subject to change without notice.



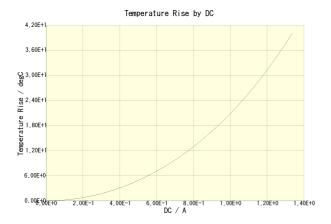
MLP2012H2R2MT0S1

Characteristic Graphs (This is reference data, and does not guarantee the product's characteristics.)





MLP2012H2R2MT0S1(Amb. Temp. = 20degc)



MLP2012H2R2MT0S1(Amb. Temp. = 20degc)

This PDF document was created based on the data listed on the TDK Corporation website.All specifications are subject to change without notice.