# Model P232 / P233

### Features:

- 24 mm rotary
- Sealed / dust proof
- Long life element
- 2 million cycle life
- Metal shaft / bushing





### **Model Styles Available**

RoHS 2

compliant

Model Styl	es Avallable	
Side Adjust, Solder Lugs, Single-Gang		P232
Side Adjust, Solder Lugs, Dual-Gang		P233
Ele	ctrical	
Resistance Range, Ohms	1K-1M (for "B" taper" 5k-1M (for other tapers)	
Standard Resistance Tolerance	±10% (£ 500 $\Omega$ or ≥ 1 Meg $\Omega$ , = ±20%)	
Residual Resistance	3 ohms max.	
Input Voltage, Maximum	200 Vdc max.	
Power rating, Watts	0.5W- B taper, .03W- others	
Dielectric Strength	500Vac, 1 minute	
Insulation Resistance, Minimum	100M ohms at 1,000Vdc/ 1 minute	
Peak Noise (Contact Resistance Variation) @ 6 rpm	±3% max.	
Linearity	±3% max.	
Actual Electrical Travel, Nominal	280°	
Gang Error	±3dB (-40dB to 0dB)	

## Mechanical

Total Mechanical Travel	300°± 5°
Static Stop Strength, Minimum	120 oz-in
Rotational Torque, Maximum, Single Gang (P232)	1.5 oz-in
Rotational Torque, Maximum, Dual Gang (P233)	3.0 oz-in

## Environmental

Operating Temperature Range	-10°C to +85°C
Rotational Life	2,000,000 cycles

General Note

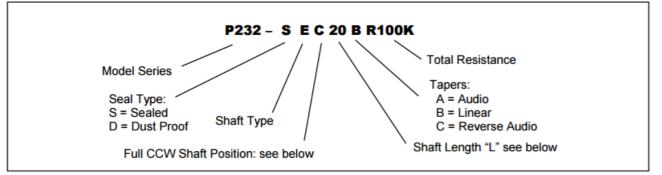
TT Electronics reserves the right to make changes in product specification without notice or liability. All information is subject to TT Electronics' own data and is considered accurate at time of going to print.

© TT electronics plc

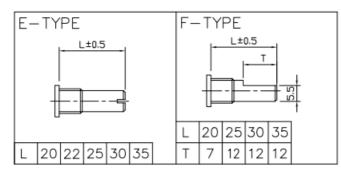
Model P232 / P233



### Ordering

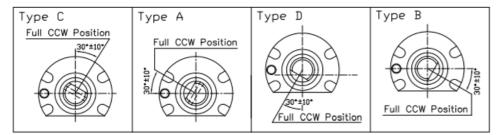


#### Shaft Types



#### Shaft Position (F-Type Shaft)

#### Dashed lines on Type "C" and Type "A" shows position of adjustment slot for E-Type shaft



STANDARD RESISTANCE VALUES, OHMS										
500	1K	2K	5K	10K	20K	50K	100K	200K	500K	1 M

General Note

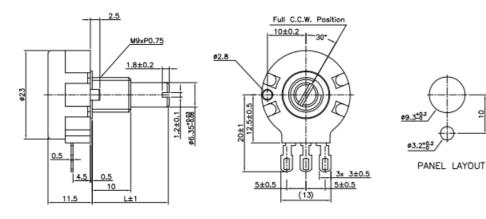
TT Electronics reserves the right to make changes in product specification without notice or liability. All information is subject to TT Electronics' own data and is considered accurate at time of going to print.



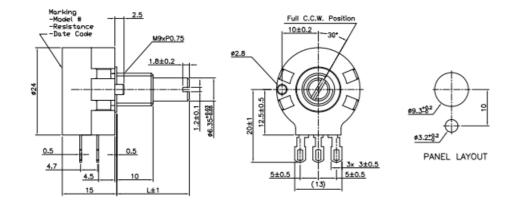


## **Outline Drawings**

#### Model P232



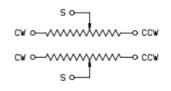
Model P233



### CIRCUIT DIAGRAM

#### P232 (Single gang)



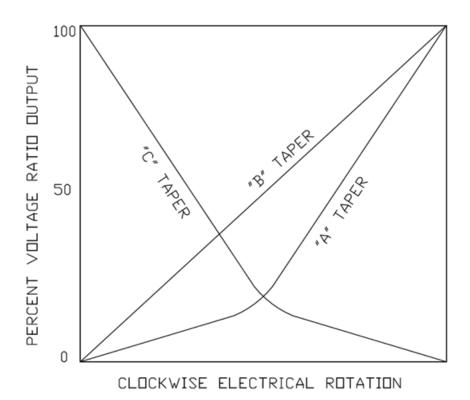


General Note

TT Electronics reserves the right to make changes in product specification without notice or liability. All information is subject to TT Electronics' own data and is considered accurate at time of going to print.

Model P232 / P233





General Note TT Electronics reserves the right to make changes in product specification without notice or liability. All information is subject to TT Electronics' own data and is considered accurate at time of going to print.