Panel Potentiometer

Model P231

Features:

- 24 mm rotary
- Conductive plastic element
- 100,000 cycle life
- Metal shaft / bushing





	-	-		-	-

RoHS 2 compliant

Mode	l Sty	les	Avai	lab	le
------	-------	-----	------	-----	----

Side Adj	ust, Solder	Lugs
----------	-------------	------

P231

Electrical

Resistance Range, Ohms	500-1M
Standard Resistance Tolerance	± 20%
Residual Resistance	20 ohms max.
Input Voltage, maximum	500 Vac max.
Power rating, Watts	0.5W- B taper, 0.25W-others
Dielectric Strength	500Vac, I minute
Insulation Resistance, Minimum	100M ohms at 250Vdc
Sliding Noise	100mV max.
Actual Electrical Travel, Nominal	260°

Mechanical

Total Mechanical Travel	300°± 10°
Static Stop Strength	70 oz-in
Rotational Torque	0.5 to 1.25 oz-in

Environmental

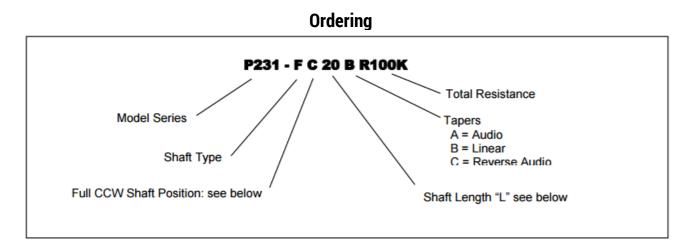
Operating Temperature Range	-20°C to +70°C
Rotational Life	100,000 cycles

General Note TT Electronics reserves the right to make changes in product specification without notice or liability. All information is subject to TT Electronics' own data and is considered accurate at time of going to print.

Panel Potentiometer

Model P231



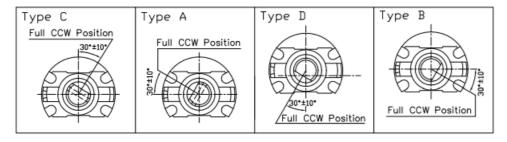


Shaft Types

E-TYPE	F					Q-TYPE L±0.5 Y Y Y Y Y Y Y Y Y Y Y Y Y						
	L	15	20	25	30	35	L	15	20	25	30	35
L 15 20 25 30 35	Т	7	12	12	12	12	Т	6	10	12	12	12

Shaft Position (F-Type Shaft)

Dashed lines on Type "C" and Type "A" shows position of adjustment slot for E-Type and Q-Type shafts



STANDARD RESISTANCE VALUES, OHMS										
500	1K	2K	5K	10K	20K	50K	100K	200K	500K	1MEG

General Note

TT Electronics reserves the right to make changes in product specification without notice or liability. All information is subject to TT Electronics' own data and is considered accurate at time of going to print.

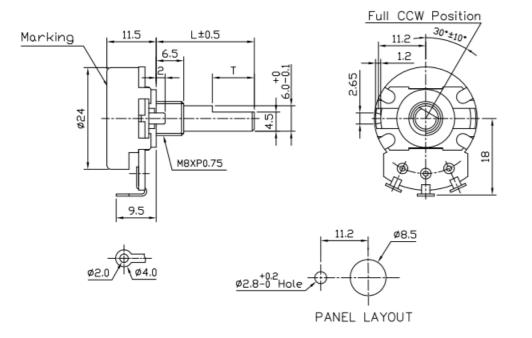
TT Electronics | BI Technologies 413 Rood RD, Suite 7 Calexico, CA 92231 Ph: +1 714 447 2345 www.ttelectronics.com/bi-technologies

Panel Potentiometer

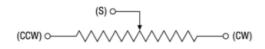
Model P231

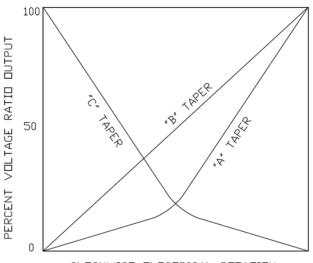


Outline Drawings



CIRCUIT DIAGRAM





CLOCKWISE ELECTRICAL ROTATION

General Note

TT Electronics reserves the right to make changes in product specification without notice or liability. All information is subject to TT Electronics' own data and is considered accurate at time of going to print.

TT Electronics | BI Technologies 413 Rood RD, Suite 7 Calexico, CA 92231 Ph: +1 714 447 2345 www.ttelectronics.com/bi-technologies