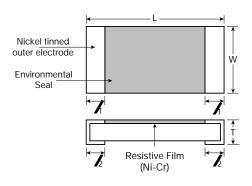
Rectangular Thin Film Chip Resistors

Features

These Thin Film Chip Resistors are designed for high precision, stability and reliability. Available in 0201, 0402, 0603, 0805 & 1206 sizes, having a TCR of either ± 25PPM/°C or ± 50PPM/°C. Suitable for flow and reflow soldering.

Specifications

Unit: inches (mm)



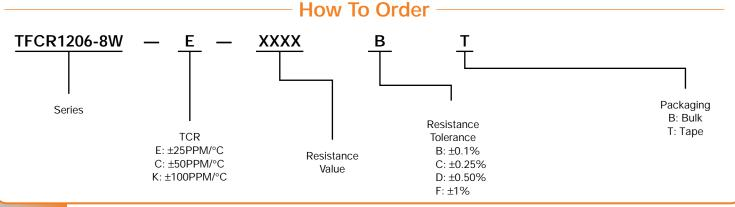
	TFCR0201	TFCR0402	TFCR0603	TFCR0805	TFCR1206	TFCR1210
L	0.024 ± .002	0.040 ± .002	0.063 ± .008	0.079 ± .008	0.126 ± .008	0.126 ± .008
	(0.6 ± 0.05)	(1.0 ± 0.05)	(1.6 ± 0.2)	(2.0 ± 0.2)	(3.2 ± 0.2)	(3.2 ± 0.2)
W	0.012 ± .001	0.020 ± .002	0.031 ± .008	0.050 ± .008	0.063 ± .008	0.098 ± .006
	(0.3 ± 0.02)	(0.5 ± 0.05)	(0.8 ± 0.2)	(1.25 ± 0.02)	(1.6 ± 0.2)	(2.50 ± 0.15)
Т	0.010 ± .002	0.014 ± .002	0.014 ± .004	0.018 ± .006	0.022 ± .006	0.022 ± .006
	(0.25 ± 0.05)	(0.35 ± 0.05)	(0.45 ± 0.10)	(0.45 ± 0.15)	(0.57 ± 0.15)	(0.56 ± 0.15)
/	0.006 ± .002	0.008 ± .004	0.010 ± .006	0.016 ± .008	0.018 ± .008	0.018 ± .008
	(0.15 ± 0.05)	(0.2 ± 0.01)	(0.25 ± 0.15)	(0.4 ± 0.2)	(0.45 ± 0.2)	(0.45 ± 0.2)
12	0.006 ± .002	0.008 ± .004	0.010 ± .006	0.012 ± .008	0.012 ± .008	0.012 ± .008
	(0.15 ± 0.05)	(0.2 ± 0.01)	(0.25 ± 0.15)	(0.3 ± 0.2)	(0.3 ± 0.2)	(0.3 ± 0.2)

Rating

Series	Rated Power at 70°C	Maximum Working Voltage	Maximum Overload Voltage	Operating Temperature Range	Resistance Range
TFCR0201-20W	0.05W	15V	30V	-55°C ~ 150°C	33Ω ~ 22KΩ
TFCR0402-16W	0.063W	25V	75V	-55°C ~ 150°C	4.7Ω ~ 100ΚΩ
TFCR0603-16W	0.063W	75V	150V	-55°C ~ 150°C	4.7Ω ~ 332ΚΩ
TFCR0603-10W	0.10W	75V	150V	-55°C ~ 150°C	4.7Ω ~ 332ΚΩ
TFCR0805-10W	0.10W	100V	200V	-55°C ~ 150°C	$4.7\Omega \sim 1 \text{Meg}\Omega$
TFCR0805-8W	0.125W	100V	200V	-55°C ~ 150°C	$4.7\Omega \sim 1 \text{Meg}\Omega$
TFCR1206-8W	0.125W	150V	300V	-55°C ~ 150°C	$4.7\Omega \sim 1 \text{Meg}\Omega$
TFCR1206-4W	0.25W	150V	300V	-55°C ~ 150°C	$4.7\Omega \sim 1 \text{Meg}\Omega$
TFCR1210-4W	0.25W	200V	400V	-55°C ~ 150°C	$4.7\Omega \sim 1 \text{Meg}\Omega$
TFCR1210-2W	0.5W	200V	400V	-55°C ~ 150°C	$4.7\Omega \sim 1\mathrm{Meg}\Omega$

Markings on Thin Film Chip Resistors may have an internal lot identification code or the E-24 (5%) or E-96 (1%) marking code. If value identification is required, please consult your sales person for availability.

Values available in the E-24 Series that are crossover values (same value for 1% and 5%) will typically be marked with a 3-digit E-24 Series marking code.



5900 Shepherd Mountain Cove • Austin, TX 78730

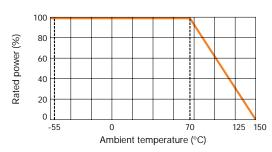
Phone: 512 / 794-0081 • Fax: 512 / 794-0087 • Toll Free: 800 / 950-8365

e-mail: sales@venkel.com · www.venkel.com



Characteristics

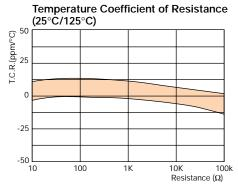
DERATING CURVE

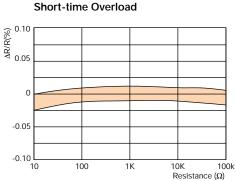


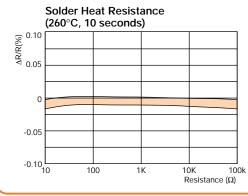
<u> </u>			
Description	Requirements	Test method JIS C 5202	
Resistance Value	Within specified tolerance		
Temperature Coefficient of Resistance (T.C.R.)	T.C.R./E.: Within ± 25PPM/°C C.: Within ± 50PPM/°C	Measuring temperature +25/ + 125°C	
Short-time Overload	Within \pm (0.5% \pm 0.05 Ω) No major visible damage	2.5 times rated voltage 5 seconds	
Insulation Resistance	At least 1,000 MΩ	100V 1 minute	
Withstanding Voltage	Within \pm (0.5% +0.05 Ω) no flashover, scorching or insulation breakdown	1/10: AC 150V 1 minute 1/8: AC 300V 1 minute	
Terminal Strength	Within \pm (0.5% +0.05 Ω) No mechanical damage	Install a sample on the board and bend the board 3/45mm for 10 seconds	
Solder Heat Resistance	Within \pm (0.5% \pm 0.05 Ω) No major visible damage	Dip into 260°C solder bath for 10 seconds	
Solderability	At least 95% of the dipping surface must be covered by new solder	235°C 2 seconds	
Temperature Cycle	Within \pm (0.5% \pm 0.05 Ω) No major visible damage Markings Legible	Cycle between -55°C and + 125°C for 5 cycles	
Load Life in Moisture	Within ± (0.5% +0.05Ω) No major visible damage Markings Legible	Rated voltage 1.5 hours "ON" 0.5 hours "OFF" 40°C, 95% RH 1,000 hours	
Load Life	Within \pm (0.5% \pm 0.05 Ω) No major visible damage Markings Legible	Rated voltage 1.5 hours "ON" 0.5 hours "OFF" 70°C 1,000 hours	

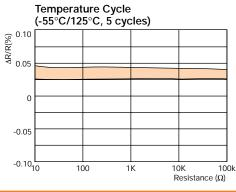
^{*} NOTE: These specifications are typical and are based on standard operating conditions.

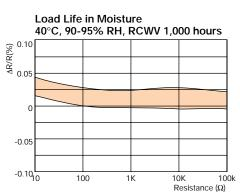
Examples of Typical Characteristics











5900 Shepherd Mountain Cove • Austin, TX 78730

Phone: 512 / 794-0081 • Fax: 512 / 794-0087 • Toll Free: 800 / 950-8365

e-mail: sales@venkel.com · www.venkel.com

