

### Vishay Semiconductors

# **Small Signal Zener Diodes**

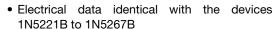


PRIMARY CHARACTERISTICS					
PARAMETER	VALUE	UNIT			
V <sub>Z</sub> range nom.	2.4 to 75	V			
Test current I <sub>ZT</sub>	1.7 to 20	mA			
V <sub>Z</sub> specification	Thermal equilibrium				
Int. construction	Single				

#### **FEATURES**









COMPLIANT

• Low reverse current level

- Standard Zener voltage tolerance ± 5 % with a "B" suffix in the ordering code (e.g.: TZM5221B), suffix "C" is ± 2 % tolerance
- AEC-Q101 qualified
- Material categorization: for definitions of compliance please see <a href="https://www.vishay.com/doc?99912"><u>www.vishay.com/doc?99912</u></a>

#### **APPLICATIONS**

· Voltage stabilization

ORDERING INFORMATION					
DEVICE NAME	ORDERING CODE	TAPED UNITS PER REEL	MINIMUM ORDER QUANTITY		
TZM5221B to TZM5267B	TZM5221B to TZM5267B-series-GS18	10 000 (9 mm tana an 13" raal)	10 000/box		
TZM5221C to TZM5267C	TZM5221C to TZM5267C-series-GS18	10 000 (8 mm tape on 13" reel)	10 000/box		
TZM5221B to TZM5267B	TZM5221B to TZM5267B-series-GS08	2500 /9 mm tone on 7" rool)	12 500/box		
TZM5221C to TZM5267C	TZM5221C to TZM5267C-series-GS08	2500 (8 mm tape on 7" reel)	12 300/DOX		

PACKAGE					
PACKAGE NAME WEIGHT		MOLDING COMPOUND FLAMMABILITY RATING	MOISTURE SENSITIVITY LEVEL	SOLDERING CONDITIONS	
MiniMELF SOD-80	31 mg	UL 94 V-0	MSL level 1 (according J-STD-020)	260 °C/10 s at terminals	

<b>ABSOLUTE MAXIMUM RATINGS</b> (T <sub>amb</sub> = 25 °C, unless otherwise specified)					
PARAMETER	TEST CONDITION	ST CONDITION SYMBOL VALUE		UNIT	
Power dissipation	$R_{thJA} = < 300 \text{ K/W}$	P <sub>tot</sub>	500	mW	
Zener current		I <sub>Z</sub>	P <sub>tot</sub> /V <sub>Z</sub>	mA	
Junction to ambient air	On PC board 50 mm x 50 mm x 1.6 mm	R <sub>thJA</sub>	500	K/W	
Junction temperature		Tj	175	°C	
Storage temperature range		T <sub>stg</sub>	-65 to +175	°C	
Forward voltage (max.)	I <sub>F</sub> = 200 mA	V <sub>F</sub>	1.1	V	



# Vishay Semiconductors

	7ENED VOLTAGE			REVE	ERSE			TEMBER 4 TI :	
	ZENER VOLTAGE RANGE (1)	TEST CURRENT		LEAKAGE CURRENT		DYNAMIC RESISTANCE		TEMPERATURE COEFFICIENT	
PART NUMBER	V <sub>Z</sub> at I <sub>ZT1</sub>	I <sub>ZT1</sub>	I <sub>ZT2</sub>	I <sub>R</sub> a	t V <sub>R</sub>	$Z_Z$ at $I_{ZT1}$	Z <sub>ZK</sub> at I <sub>ZT2</sub>	TK <sub>VZ</sub>	
	V	mA		μA V		Ω		%/K	
	NOM.			P	-	TYP.	TYP.	/0/ <b>K</b>	
TZM5221	2.4	20	0.25	< 100	1	< 30	< 1200	< - 0.085	
TZM5222	2.5	20	0.25	< 100	1	< 30	< 1250	< - 0.085	
TZM5223	2.7	20	0.25	< 75	1	< 30	< 1300	< - 0.080	
TZM5224	2.8	20	0.25	< 75	1	< 30	< 1400	< - 0.080	
TZM5225	3	20	0.25	< 50	1	< 29	< 1600	< - 0.075	
TZM5226	3.3	20	0.25	< 25	1	< 28	< 1600	< - 0.070	
TZM5227	3.6	20	0.25	< 15	1	< 24	< 1700	< - 0.065	
TZM5228	3.9	20	0.25	< 10	1	< 23	< 1900	< - 0.060	
TZM5229	4.3	20	0.25	< 5	1	< 22	< 2000	< ± 0.055	
TZM5230	4.7	20	0.25	< 5	2	< 19	< 1900	< ± 0.030	
TZM5231	5.1	20	0.25	< 5	2	< 17	< 1600	< ± 0.030	
TZM5232	5.6	20	0.25	< 5	3	< 11	< 1600	< + 0.038	
TZM5233	6	20	0.25	< 5	3.5	< 7	< 1600	< + 0.038	
TZM5234	6.2	20	0.25	< 5	4	< 7	< 1000	< + 0.045	
TZM5235	6.8	20	0.25	< 3	5	< 5	< 750	< + 0.050	
TZM5236	7.5	20	0.25	< 3	6	< 6	< 500	< + 0.058	
TZM5237	8.2	20	0.25	< 3	6.5	< 8	< 500	< + 0.062	
TZM5238	8.7	20	0.25	< 3	6.5	< 8	< 600	< + 0.065	
TZM5239	9.1	20	0.25	< 3	7	< 10	< 600	< + 0.068	
TZM5240	10	20	0.25	< 3	8	< 17	< 600	< + 0.075	
TZM5241	11	20	0.25	< 2	8.4	< 22	< 600	< + 0.076	
TZM5242	12	20	0.25	< 1	9.1	< 30	< 600	< + 0.077	
TZM5243	13	9.5	0.25	< 0.5	9.9	< 13	< 600	< + 0.079	
TZM5244	14	9	0.25	< 0.1	10	< 15	< 600	< + 0.082	
TZM5245	15	8.5	0.25	< 0.1	11	< 16	< 600	< + 0.082	
TZM5246	16	7.8	0.25	< 0.1	12	< 17	< 600	< + 0.083	
TZM5247	17	7.4	0.25	< 0.1	13	< 19	< 600	< + 0.084	
TZM5248	18	7	0.25	< 0.1	14	< 21	< 600	< + 0.085	
TZM5249	19	6.6	0.25	< 0.1	14	< 23	< 600	< + 0.086	
TZM5250	20	6.2	0.25	< 0.1	15	< 25	< 600	< + 0.086	
TZM5251	22	5.6	0.25	< 0.1	17	< 29	< 600	< + 0.087	
TZM5252	24	5.2	0.25	< 0.1	18	< 33	< 600	< + 0.088	
TZM5253	25	5	0.25	< 0.1	19	< 35	< 600	< + 0.089	
TZM5254	27	4.6	0.25	< 0.1	21	< 41	< 600	< + 0.090	
TZM5255	28	4.5	0.25	< 0.1	21	< 44	< 600	< + 0.091	
TZM5256	30	4.2	0.25	< 0.1	23	< 49	< 600	< + 0.091	
TZM5257	33	3.8	0.25	< 0.1	25	< 58	< 700	< + 0.092	
TZM5258	36	3.4	0.25	< 0.1	27	< 70	< 700	< + 0.093	
TZM5259	39	3.2	0.25	< 0.1	30	< 80	< 800	< + 0.094	
TZM5260	43	3	0.25	< 0.1	33	< 93	< 900	< + 0.094 < + 0.095	
TZM5261	47	2.7	0.25	< 0.1	36	105	< 1000	< + 0.095	
TZM5262	51	2.5	0.25	< 0.1	39	125	< 1100	< + 0.095 < + 0.096	
TZM5263	56	2.2	0.25	< 0.1	43	150	< 1300	< + 0.096	
TZM5264	60	2.2	0.25	< 0.1	46	170	< 1400	< + 0.096 < + 0.097	
TZM5264	62	2.1	0.25	< 0.1	46	185	< 1400	< + 0.097 < + 0.097	
TZM5266	68	1.8	0.25	< 0.1	52	230	< 1600	< + 0.097 < + 0.097	
TZM5267	75	1.7	0.25	< 0.1	56	270	< 1700	< + 0.097 < + 0.098	

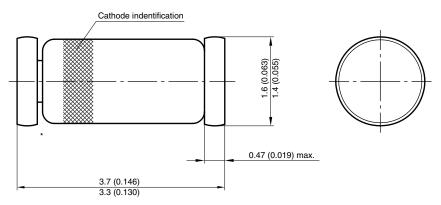
#### Note

 $<sup>^{(1)}</sup>$  Based on DC measurement at thermal equilibrium; case temperature maintained at 30  $^{\circ}$ C  $\pm$  2  $^{\circ}$ C

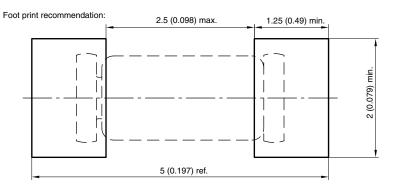


### Vishay Semiconductors

#### PACKAGE DIMENSIONS in millimeters (inches): MiniMELF SOD-80



\* The gap between plug and glass can be either on cathode or anode side



Document no.:6.560-5005.01-4 Rev. 8 - Date: 07.June.2006 96 12070



### **Legal Disclaimer Notice**

Vishay

#### **Disclaimer**

ALL PRODUCT, PRODUCT SPECIFICATIONS AND DATA ARE SUBJECT TO CHANGE WITHOUT NOTICE TO IMPROVE RELIABILITY, FUNCTION OR DESIGN OR OTHERWISE.

Vishay Intertechnology, Inc., its affiliates, agents, and employees, and all persons acting on its or their behalf (collectively, "Vishay"), disclaim any and all liability for any errors, inaccuracies or incompleteness contained in any datasheet or in any other disclosure relating to any product.

Vishay makes no warranty, representation or guarantee regarding the suitability of the products for any particular purpose or the continuing production of any product. To the maximum extent permitted by applicable law, Vishay disclaims (i) any and all liability arising out of the application or use of any product, (ii) any and all liability, including without limitation special, consequential or incidental damages, and (iii) any and all implied warranties, including warranties of fitness for particular purpose, non-infringement and merchantability.

Statements regarding the suitability of products for certain types of applications are based on Vishay's knowledge of typical requirements that are often placed on Vishay products in generic applications. Such statements are not binding statements about the suitability of products for a particular application. It is the customer's responsibility to validate that a particular product with the properties described in the product specification is suitable for use in a particular application. Parameters provided in datasheets and/or specifications may vary in different applications and performance may vary over time. All operating parameters, including typical parameters, must be validated for each customer application by the customer's technical experts. Product specifications do not expand or otherwise modify Vishay's terms and conditions of purchase, including but not limited to the warranty expressed therein.

Except as expressly indicated in writing, Vishay products are not designed for use in medical, life-saving, or life-sustaining applications or for any other application in which the failure of the Vishay product could result in personal injury or death. Customers using or selling Vishay products not expressly indicated for use in such applications do so at their own risk. Please contact authorized Vishay personnel to obtain written terms and conditions regarding products designed for such applications.

No license, express or implied, by estoppel or otherwise, to any intellectual property rights is granted by this document or by any conduct of Vishay. Product names and markings noted herein may be trademarks of their respective owners.

## **Material Category Policy**

Vishay Intertechnology, Inc. hereby certifies that all its products that are identified as RoHS-Compliant fulfill the definitions and restrictions defined under Directive 2011/65/EU of The European Parliament and of the Council of June 8, 2011 on the restriction of the use of certain hazardous substances in electrical and electronic equipment (EEE) - recast, unless otherwise specified as non-compliant.

Please note that some Vishay documentation may still make reference to RoHS Directive 2002/95/EC. We confirm that all the products identified as being compliant to Directive 2002/95/EC conform to Directive 2011/65/EU.

Vishay Intertechnology, Inc. hereby certifies that all its products that are identified as Halogen-Free follow Halogen-Free requirements as per JEDEC JS709A standards. Please note that some Vishay documentation may still make reference to the IEC 61249-2-21 definition. We confirm that all the products identified as being compliant to IEC 61249-2-21 conform to JEDEC JS709A standards.

Revision: 02-Oct-12 Document Number: 91000