

MLK1005S18NJTD25









Applications	Automotive Grade	
	No Directivity	
	Multilayer Multilayer	
Feature	Non-Mag Core Non-Magnetic Core (Dielectric Ceramic)	
	High SRF High SRF	
	AEC-Q200 AEC-Q200	
Series Type	MLK	
Status	⚠ Production (Not Recommended for New Design)	
	Recommended Alternate Part No. : <u>MLG1005S18NJTD25</u> (Interchangeability is not	
	guaranteed.)	
Brand	TDK	



	Size	
Length(L)	1.00mm ±0.10mm	
Width(W)	0.50mm ±0.10mm	
Thickness Height	0.50mm ±0.10mm	
Recommended Land Pattern (A)	0.50mm Nom.	
Recommended Land Pattern (B)	0.40mm Nom.	
Recommended Land Pattern (C)	0.50mm Nom.	

Electrical Characteristics		
Inductance	18nH ±5% at 100MHz	
Rated Current	250mA	
DC Resistance [Typ.]	380mΩ	
DC Resistance [Max.]	600mΩ	
Self Resonant Frequency [Min.]	4GHz	
Self Resonant Frequency [Typ.]	4.7GHz	
Q [Min.]	7 at 100MHz	
Q [Typ.]	9 at 100MHz	

Other		
Operating Temp. Range (Including Self-Temp. Rise)	-55 to 125°C	
Coldering Mathed	Reflow	
Soldering Method	Iron Soldering	
AEC-Q200	Yes	
Packing	Punched (Paper)Taping [180mm Reel]	
Package Quantity	10000pcs	
Meight are for reference only and show exemplary products.	0.001g	

! This PDF document was created based on the data listed on the TDK Corporation website.

! All specifications are subject to change without notice.





MLK1005S18NJTD25

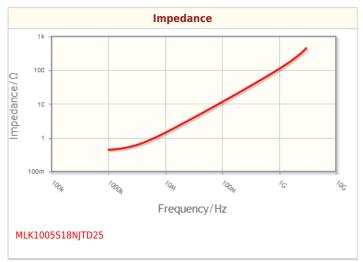


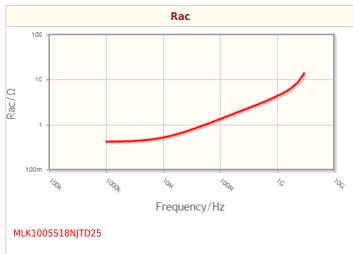


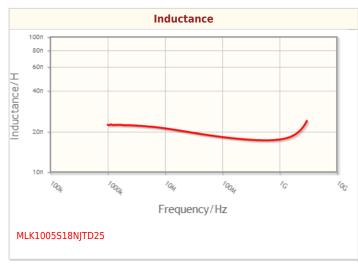


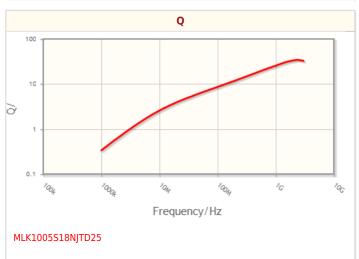


Characteristic Graphs(This is reference data, and does not guarantee the products characteristics.)





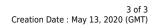




 $! \ Images \ are \ for \ reference \ only \ and \ show \ exemplary \ products. \\$

! This PDF document was created based on the data listed on the TDK Corporation website.

! All specifications are subject to change without notice.





MLK1005S18NJTD25

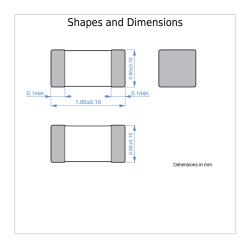


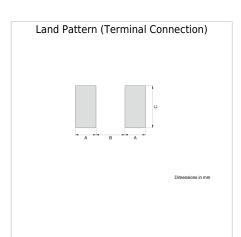






Associated Images





[!] This PDF document was created based on the data listed on the TDK Corporation website.

[!] All specifications are subject to change without notice.