# **ULTRA LOW CAPACITANCE MULTI-LINE STEERING DIODE ARRAY**



### **DESCRIPTION**

The PMMAD1108 is a low distortion steering diode. This device is intended for use in high frequency analog or digital data I/O ports for protection against Electrostatic Discharge (ESD) and Electrical Fast Transients (EFT). The PMMAD1108 is connected between rail-to-rail voltage bus or rail-to-ground for clamping and diverting overvoltage transients for the protection of sensitive network interface circuits.

This device provides low capacitance, which insures signal integrity up to 900MHz, while complete isolation between adjacent diodes keeps cross-talk to a minimum. The PMMAD1108 is available in a SO-16 package and meets the IEC 61000-4-2, IEC 61000-4-4 and IEC 61000-4-5 requirements.

#### **FEATURES**

- Compatible with IEC 61000-4-2 (ESD): Air 15kV, Contact 8kV
- Compatible with IEC 61000-4-4 (EFT): 40A 5/50ns
- Compatible with IEC 61000-4-5 (Surge): 24A, 8/20μs Level 2(Line-Gnd) & Level 3(Line-Line)
- 500 Milliwatt Continuous Power Dissipation
- ESD Protection > 25 kilovolts
- Protects up to 8 I/O Lines
- Working Voltage > 50 Volts
- Low Leakage Current < 0.1μA
- Low Insertion Loss & Cross-Talk
- Ultra Low Capacitance: 5pF per Diode
- RoHS Compliant
- REACH Compliant

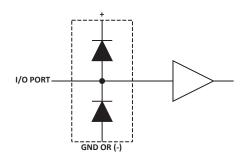
## **MECHANICAL CHARACTERISTICS**

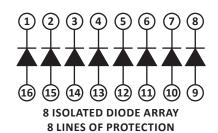
- Molded JEDEC SO-16 Package
- Approximate Weight: 0.15 grams
- Lead-Free Pure-Tin Plating (Annealed)
- Solder Reflow Temperature:
  - Pure-Tin Sn, 100: 260-270°C
- 16mm Tape and Reel Per EIA Standard 481
- Flammability Rating UL 94V-0

### **APPLICATIONS**

- High Frequency Data Lines
- RS-232 & RS-422 Interface Networks
- Ethernet 10/100 Base T
- Computer I/O Ports

# **CIRCUIT DIAGRAM & PIN CONFIGURATION**

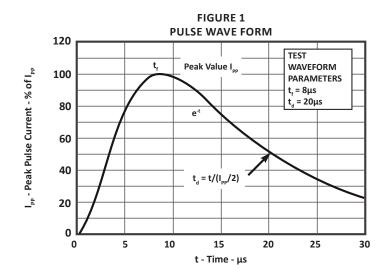




# TYPICAL DEVICE CHARACTERISTICS

MAXIMUM RATINGS @ 25°C Unless Otherwise Specified							
PARAMETER	SYMBOL	VALUE	UNITS				
Continuous Power Dissipation	P <sub>PK</sub>	500	Milliwatts				
Continuous Forward Current (Single Diode)	I <sub>P</sub>	400	mA				
Repetitive Peak Forward Current @ tp = 5μs, F = 50kHz	I <sub>FRM</sub>	700	mA				
Operating Temperature	T <sub>A</sub>	-55 to 150	°C				
Storage Temperature	T <sub>stg</sub>	-55 to 150	°C				

	ELECTRICAL CHARACTERISTICS PER LINE @ 25°C Unless Otherwise Specified								
PART NUMBER	REPETITIVE PEAK REVERSE VOLTAGE @ 10µA V_RRM	MAXIMUM FORWARD PEAK PULSE CURRENT @ 8/20µs	MAXIMUM FORWARD VOLTAGE @ 100mA V <sub>F</sub>	MAXIMUM REVERSE LEAKAGE CURRENT V <sub>RRM</sub> @ 40V I <sub>R</sub>	MAXIMUM CAPACITANCE (Per Diode)  @4V, 1MHz C <sub>1</sub>				
	VOLTS	AMPS	VOLTS	μΑ	pF				
PMMAD1108	50	40	1.2	0.1	5				



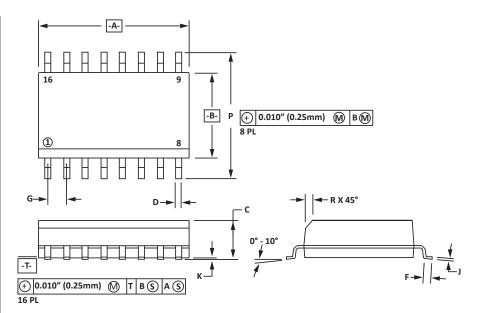


# **SO-16 PACKAGE INFORMATION**

OUTLINE DIMENSIONS							
DIM	MILLIN	1ETERS	INCHES				
	MIN	MAX	MIN	MAX			
Α	9.80	10.00	0.386	0.393			
В	3.80	4.00	0.150	0.157			
С	1.35	1.75	0.054	0.068			
D	0.35	0.49	0.014	0.019			
F	0.40	1.25	0.016	0.049			
G	1.27	BSC	0.05	BSC			
J	0.18	0.25	0.007	0.009			
K	0.10	0.25	0.004	0.008			
Р	5.80	6.20	0.229	0.244			
R	0.25	0.50	0.010	0.019			

## NOTES

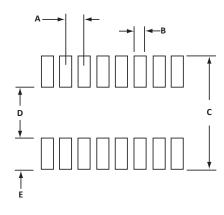
- 1. -T- = Seating plane and datum surface.
- 2. Dimensions "A" and "B" are datum.
- 3. Dimensions "A" and "B" do not include mold protrusion.
- 4. Maximum mold protrusion is 0.015" (0.380mm) per side.
- 5. Dimensioning and tolerances per ANSI Y14.5M, 1982.
- 6. Dimensions are exclusive of mold flash and metal burrs.



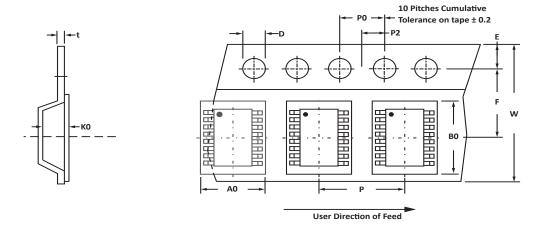
PAD LAYOUT DIMENSIONS						
DIM	MILLIN	1ETERS	INCHES			
	MIN	MIN MAX		MAX		
А	1.14	1.40	0.045	0.055		
В	0.64	0.89	0.025	0.035		
С	6.22	-	0.245	-		
D	3.94	4.17	0.155	0.165		
Е	1.02	1.27	0.040	0.050		

## NOTES

1. Controlling dimension: inches.



# **TAPE AND REEL**



SPECIFICATIONS												
REEL DIA.	TAPE WIDTH	A0	В0	ко	D	E	F	w	P0	P2	Р	tmax
178mm (7")	16mm	6.50 ± 0.10	10.30 ± 0.10	2.10 ± 0.10	1.50 ± 0.10	1.75 ± 0.10	3.50 ± 0.05	16.00 ± 0.30	4.00 ± 0.12	2.00 ± 0.10	8.00 ± 0.10	0.25

## NOTES

- 1. Dimensions are in millimeters.
- 2. Surface mount product is taped and reeled in accordance with EIA-481.
- 3. Suffix T7 = 7" Reel 1,000 pieces per 16mm tape.
- 4. Suffix T13 = 13" Reel 2,500 pieces per 16mm tape.
- 5. Bulk product shipped in tubes of 48 pieces per tube.
- 6. Marking on Part part number, date code, logo and pin one defined by dot on top of package.

ORDERING INFORMATION							
BASE PART NUMBER LEADFREE SUFFIX TAPE SUFFIX QTY/REEL REEL SIZE TUI							
PMMAD1108	-LF	-T7	1,000	7"	48		
PMMAD1108 -LF -T13 2,500 13" 48							
This device is only available in a Lead-Free configuration.							

05090.R11 3/20 Page 4 ISO 9001: 2015 CERTIFIED



## **COMPANY INFORMATION**

#### **COMPANY PROFILE**

In business more than 25 years, ProTek Devices™ is a privately held semiconductor company. The company offers a product line of overvoltage protection and overcurrent protection components. These include transient voltage suppressor array (TVS arrays) avalanche breakdown diode, steering diode TVS array and electronics SMD chip fuses. These components deliver circuit protection in electronic systems from numerous overvoltage and overcurrent events. They include lightning; electrostatic discharge (ESD); nuclear electromagnetic pulses (NEMP); inductive switching; and electromagnetic interference (EMI) / radio frequency interference (RFI). ProTek Devices also offers LED wafer die for ESD protection and related high frequency products. ProTek Devices is ISO 9001:2015 certified.

### **CONTACT US**

### **Corporate Headquarters**

2929 South Fair Lane Tempe, Arizona 85282 USA

## By Telephone

General: 602-431-8101

Sales: & Marketing: 602-414-5109 Customer Service: 602-414-5114 Product Technical Support: 602-414-5107

Rv Fax

General: 602-431-2288

## By E-mail:

Asia Sales: <u>asiasales@protekdevices.com</u>
Europe Sales: <u>europesales@protekdevices.com</u>
U.S. Sales: <u>ussales@protekdevices.com</u>
Distributor Sales: <u>distysales@protekdevices.com</u>

Customer Service: <a href="mailto:service@protekdevices.com">service@protekdevices.com</a>
Technical Support: <a href="mailto:support@protekdevices.com">support@protekdevices.com</a>

#### ProTek Devices (Asia Pacific) Pte. Ltd.

8 Ubi Road 2, #06-19

Zervex

Singapore - 408538 Tel: +65-67488312 Fax: +65-67488313

#### Web

www.protekdevices.com

COPYRIGHT © ProTek Devices 2000 - This literature is subject to all applicable copyright laws and is not for resale in any manner.

SPECIFICATIONS: ProTek reserves the right to change the electrical and or mechanical characteristics described herein without notice

DESIGN CHANGES: ProTek reserves the right to discontinue product lines without notice and that the final judgement concerning selection and specifications is the buyer's and that in furnishing engineering and technical assistance. ProTek assumes no responsibility with respect to the selection or specifications of such products. ProTek makes no warranty, representation or guarantee regarding the suitability of its products for any particular purpose, nor does ProTek assume any liability arising out of the application or use of any product or circuit and specifically disclaims any and all liability without limitation special, consequential or incidental damages.

LIFE SUPPORT POLICY: ProTek Devices products are not authorized for use in life support systems without written consent from the factory.