

# MICROPROFILE SMD LINE MATCHING TRANSFORMER

# P3188

# Features

- \* Surface Mount
- \* Lead-free (Pb-free )
- \* 7mm seated height
- \* Vacuum encapsulated
- \* IEC 60950 and UL 60950 certified
- \* UL Recognized Component
- \* Matches directly to  $600\Omega$  lines

# DESCRIPTION

P3188 is a microprofile transformer for applications where high performance and safety isolation to international standards are required in an extremely small case size.

Designed specifically as a surface mount device, the P3188 features a 7mm seated height and is vacuum encapsulated and tested to 6500VDC. The part is completely lead-free and suitable for lead-free and conventional placement and reflow.

P3188 offers fully reinforced insulation, is ideal for voice telecommunications and low speed data communications whilst capable of being matched to both  $600\Omega$  and complex impedance telephone lines.

 $600\Omega$  telephone lines are matched directly by P3188 without external compensation components.

Applications

Voice

\*

\*


Telecommunications

V.22bis modems

Instrumentation

In instrumentation applications, the P3188 can provide wideband frequency response from 50Hz to 50kHz.

P3188 is certified to IEC 60950 and UL 60950. P3188 is a UL Recognized Component, and is supported by an IEC CB Test Certificate.





## SPECIFICATIONS

#### Electrical

At T = 25°C and as circuit Fig. 2 unless otherwise stated.

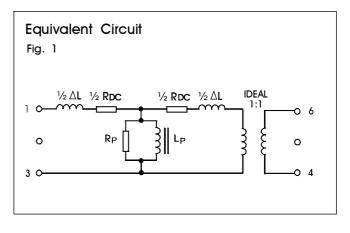
Parameter	Conditions	Min	Тур	Max	Units
Insertion Loss	f = 2kHz	-	-	3.5	dB
Frequency response	200Hz - 4kHz	-	-	±0.2	dB
Return Loss	200Hz - 4kHz	18	-	-	dB
Distortion <sup>(1)</sup>	f = 450Hz 0dBm in line, 3rd Harmonic	-	-	-50	dBm
Balance	DC - 5kHz Method TG25	80	-	-	dB
Saturation	Excitation 50Hz 250Vrms. Output voltage across line	-		10 65	Vrms Vpeak
Voltage isolation <sup>(2)</sup>	50Hz DC	3.88 5.5	-	-	kVrms kV
Operating range: Functional Storage <sup>(5)</sup> Humidity	Ambient temperature	-25 -40 -	- - -	+85 +125 95	℃ ℃ %R.H.

#### Lumped equivalent circuit parameters as Fig. 1

DC resistance, R <sub>DC</sub> <sup>(3)</sup>	Sum of windings	168	-	206	Ω
Leakage inductance $\Delta L$		2.9	-	3.5	mH
Shunt inductance Lp <sup>(4)</sup>	10mv 200Hz	1.1	-	3.2	н
Shunt loss Rp <sup>(4)</sup>	10mV 200Hz	3.5	-	10	kΩ

#### Notes

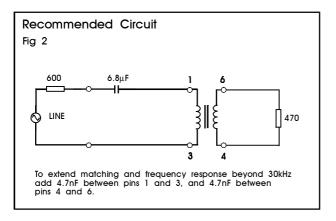
- 1. Third harmonic typically exceeds other harmonics by 20dB.
- 2. Components are 100% tested at 6.5 kVDC.
- Caution: do not pass DC through windings. Telephone line current, etc. must be diverted using choke or semiconductor line hold circuit.
- 4. At signal levels greater than 100mV, Lp will increase and Rp will decrease slightly but the effect is usually favourable to the return loss characteristic.
- 5. Excludes shipping materials. Components are dry-packed and sealed as shipped. Handle in accordance with IPC/JEDEC J-STD-033A procedure for components classified as IPC/JEDEC J-STD-020B Level 5a.



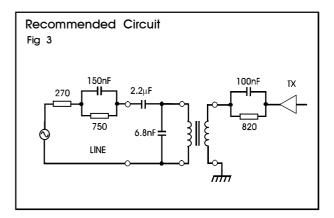


# MATCHING RECOMMENDATIONS

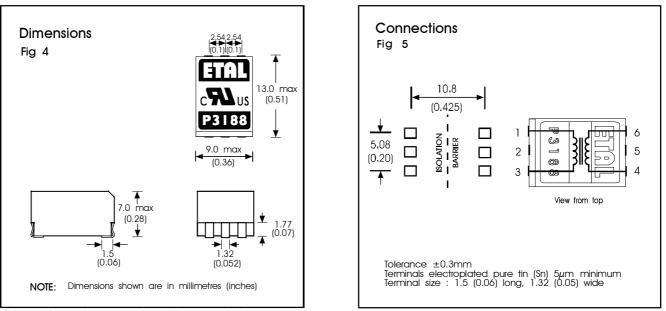
#### $600\Omega$ MATCH



### EUROPEAN CTR21 COMPLEX MATCH



# CONSTRUCTION



Dimensions shown are in millimetres (inches).

Geometric centres of outline and pad grid coincide within a tolerance circle of 0.3mmØ. Windings may be used interchangeably as primary or secondary.



# SAFETY

Manufactured from materials conforming to flammability requirements of UL94V-0.

Distance through reinforced insulation 0.4mm minimum.

Creepage and clearances in circuit are 7mm minimum where PCB pads do not exceed 3mmØ. Construction complies with IEC 60950-1, EN 60950-1 and UL 60950-1, reinforced insulation, 250Vrms maximum working voltage.

# ABSOLUTE MAXIMUM RATINGS

(Ratings of components independent of circuit).

Short term isolation voltage (2s)	4.6 kVrms, 6.5kVDC		
DC current	100µA		
Storage temperature	-40°C to +125°C		
Soldering temperature			
Profile peak – either	260°C	10s	
or	250°C	30s	
or	240°C	60s	

# ORDERING CODE

P3188

TR = Tape and Reel (Blank) = Bulk in tubes.

Carrier tape width 24mm, 600 parts per 13" reel.

# CERTIFICATION

Certified by BSI to IEC 60950 Third Edition (1999) (IEC CB Test Certificate No. GB592W) sub-clauses 1.5, 1.5.1, 1.5.2, 2.9, 2.9.1, 2.9.2, 2.9.3, 2.9.4, 2.9.5, 2.10, 2.10.1, 2.10.2, 2.10.3, 2.10.3.1, 2.10.3.2, 2.10.4, 2.10.5, 2.10.5.1, 2.10.7, 2.10.8, 4.7, 4.7.3, 4.7.3.1, 4.7.3.4, (Flammability Class V-0), 5.2, 5.2.1, and 5.2.2 for a maximum working voltage of 250Vrms, nominal mains supply voltage not exceeding 250Vrms and a maximum operating temperature of  $+85^{\circ}$ C in Pollution Degree 2 environment, reinforced insulation.

Recognized under the Component Recognition Program of Underwriters Laboratories Inc. to US and Canadian requirements CAN/CSA C22.2 No. 60950-1-03/UL60950-1, First Edition, based on IEC 60950-1, First Edition, maximum working voltage 250Vrms, Pollution Degree 2, reinforced insulation.

UL File number E203175.

Additionally, Profec Technologies certifies all transformers as providing voltage isolation of 3.88kVrms, 5.5kV DC minimum. All shipments are supported by a Certificate of Conformity to current applicable safety standards.

# COPYRIGHT

ETAL and P3188 are Trade Marks of Profec Technologies Ltd.

The Trade Mark ETAL is registered at the UK Trade Marks Registry.

Profec Technologies Ltd. is the owner of the design right under the Copyright Designs and Patents Act 1988 and no rights or licences are hereby granted or implied to any third party.

© 1998 - 2003 Profec Technologies Ltd. Reproduction prohibited.







Profec Technologies Ltd., 10 Betts Avenue, Martlesham Heath, Ipswich, IP5 3RH, England Telephone: +44 (0) 1473 611422 Website: www.profec.com Email: info@profec.co.uk sales@profec.com