

# ISDN So INTERFACE MODULE

P3022

### **Features**

- S<sub>o</sub> interface in a single module
- \* 2 transformers, guad choke and protection
- \* Extremely small size 11mm profile
- \* ITU-T I.430 compliant: excellent pulse shape
- \* Supplementary insulation
- Vacuum encapsulated
- IEC 950, EN 60950 and EN 41003 certified
- \* CSA NRTL/C Certificate of Compliance

### **DESCRIPTION**


P3022 is an integrated line interface module for the  $S_{\text{O}}$  interface, containing all the necessary components to interface the ISDN chipset directly to the telephone line, including EMC quad choke and overvoltage protection.

Designed for safety-critical applications, P3022 features high voltage isolation in a very small through-pin package with a maximum seated height of 11mm, ideally suited to high component density packaging.

P3022 has signal transformers with 2:1CT ratio suitable for Siemens PEB 2085, PEB 2086, PSB 2186 and AMD AM 79C30A.

The safety system yields low leakage inductance and coupling capacitance, giving excellent transmission performance, enabling the P3022 comfortably to meet the ITU-T I.430 basic rate requirements.

P3022 is certified to safety standards IEC 950, EN 60950 and EN 41003 for supplementary insulation, 250V working voltage. P3022 is supported by an IEC CB Test Certificate and a CSA certificate of Compliance.





# SPECIFICATION

#### **Electrical**

At  $T = 25^{\circ}$ C. The convention used in this datasheet is that 'primary' windings are on the line side and 'secondary' windings are on the IC side.

Parameter	Conditions		Min	Тур	Max	Units
Transformers:						
Turns ratio			-	2.00	-	-
Primary Inductance	2kHz	100mV	23	44	-	mΗ
	10kHz 20kHz	100mV 100mV	23 22	33 31	-	mH mH
Primary DCR			-	3	-	Ω
Leakage Inductance (referred to primary)			-	4	12	μH
Shunt Loss	2kHz	100mV	-	6	-	kΩ
(referred to primary)	10kHz	100mV	20	-	-	kΩ
Interwinding capacitance			-	25	-	pF
Quad Choke:						
Inductance per winding	10kHz		-	5	-	mΗ
	100kHz 1MHz		-	3.8 2.5	-	mH mH
DCR per winding			-	8.0	-	Ω
Leakage inductance			-	500	-	nΗ
Interwinding Capacitance			-	20	-	pF
Module:						
Voltage isolation	50Hz		-	3.88	-	kVrms
	DC		-	5.5	-	kV
Operating range:						
Functional Storage			0 -40	-	+70 +125	°C °C

#### Notes:

Pulse Shape: Meets the requirements of ITU-T I.430 with  $50\Omega$  and  $400\Omega$  loads.

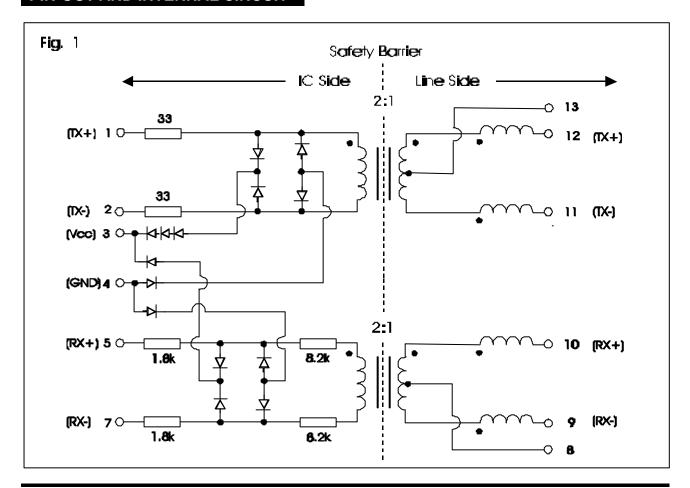
Input Impedance: Meets the requirements of I.430

over the range 2kHz to 1MHz

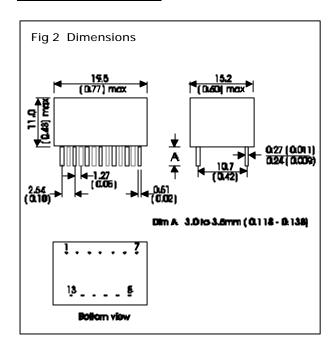
DC Imbalance: Meets the requirements of I.430 with 1mA of direct current imbalance in the centre-tapped line windings.



# PIN-OUT AND INTERNAL CIRCUIT



# **DIMENSIONS**



Dimensions are in millimetres (inches) - not to scale.

Geometric centres of outline and pin grid coincide within a tolerance circle of 0.6mmØ.

Please contact ETAL for variants having different turns ratio, with/without choke, overvoltage protection, etc.



# **SAFETY**

Construction meets or exceeds requirements of IEC 950:1991, EN 60950:1992 (BS7002:1992), supplementary insulation, 250V maximum working voltage, flammability class V-0.

### **ABSOLUTE MAXIMUM RATINGS**

(Ratings of components independent of circuit).

Short term isolation voltage (2s) 4.6kVrms

6.5kVDC

DC current, primary terminals 100mA

Storage temperature -40°C to

+125°C

Lead temperature, 10s 260°C

## CERTIFICATION

Certified by BSI to IEC 950:1991/A4:1996 (IEC CB Test Certificate No. GB541W) sub-clauses 2.2.2, 2.9.2, 2.9.3, 2.9.4, 2.9.6, 2.9.7, 4.4, 4.4.3.2 (class V-0) and 5.3 for a maximum working voltage of 250Vrms, nominal mains supply voltage not exceeding 300Vrms and a maximum operating temperature of +70°C in Pollution Degree 3 environment, supplementary insulation.

CAN/CSA C22.2 No. 950-95/UL1950, certified by CSA, Third Edition, including revisions through to revision date March 1, 1998, based on Fourth Amendment of IEC 950, Second Edition, maximum working voltage 250Vrms, Pollution Degree 2, supplementary insulation.

CSA Certificate of Compliance 1107696 (Master Contract 188107).

Additionally, Profec Technologies certifies all transformers as providing voltage isolation of 2.12kVrms, 3kV DC minimum. All shipments are supported by a Certificate of Conformity to current applicable safety standards.

# COPYRIGHT

ETAL, and P3022 are Trade Marks of Profec Technologies Ltd.

The Trade Mark and Service Mark ETAL are registered at the UK Trade Marks Registry.

Profec Technologies Ltd. is the owner of the design right under the Copyright Designs and Patents Act 1988 and no rights or licences are hereby granted or implied to any third party.

© 1997, 1999, 2000 Profec Technologies Ltd. Reproduction prohibited.





Profec Technologies Ltd, 10 Betts Avenue, Martlesham Heath, Ipswich, IP5 3RH, England Telephone: +44 (0) 1473 611422 Fax: +44 (0) 1473 611919

Websites: www.etal.ltd.uk
Email: info@etal.ltd.uk

www.profec.com sales@profec.com