

RL850 THRU RL856

SOFT RECOVERY/FAST SWITCHING RECTIFIER

VOLTAGE RANGE 50 to 600 Volts CURRENT 3.0 Amperes

FEATURES

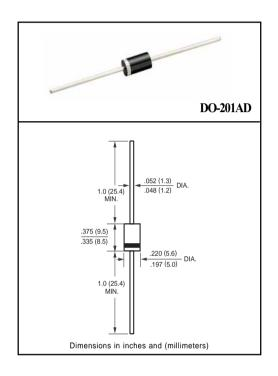
- * Fast switching
- * Low leakage
- * Low forward voltage drop
- * High current capability
- * High surge capability
- * High reliability

MECHANICAL DATA

- * Case: Molded plastic
- * Epoxy: Device has UL flammability classification 94V-O
- * Lead: MIL-STD-202E method 208C guaranteed
- * Mounting position: Any * Weight: 1.20 grams

MAXIMUM RATINGS AND ELECTRICAL CHARACTERISTICS

Ratings at 25 °C ambient temperature unless otherwise specified. Single phase, half wave, 60 Hz, resistive or inductive load. For capacitive load, derate current by 20%.



MAXIMUM RATINGS (At TA = 25°C unless otherwise noted)

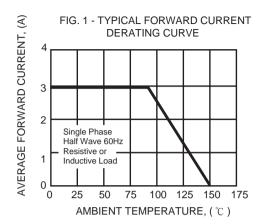
RATINGS	SYMBOL	RL850	RL851	RL852	RL854	RL856	UNITS
Maximum Recurrent Peak Reverse Voltage	VRRM	50	100	200	400	600	Volts
Maximum RMS Voltage	VRMS	35	70	140	280	420	Volts
Maximum DC Blocking Voltage	VDC	50	100	200	400	600	Volts
Maximum Average Forward Rectified Current at TA = 90°C	lo	3.0					
Peak Forward Surge Current 8.3 ms single half sine-wave superimposed on rated load (JEDEC method)	IFSM	100					
Maximum Reverse Recovery Current	IRR	2.0					
Typical Junction Capacitance (Note 2)	CJ	65					
Operating and Storage Temperature Range	TJ, TSTG	-55 to + 150					

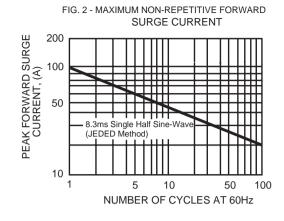
ELECTRICAL CHARACTERISTICS (At TA = 25°C unless otherwise noted)

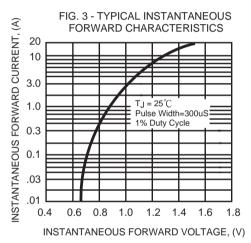
CHARACTERISTICS	SYMBOL	RL850	RL851	RL852	RL854	RL856	UNITS
Maximum Instantaneous Forward Voltage at 3.0A DC	VF		Volts				
Maximum DC Reverse Current at Rated DC Blocking Voltage TA = 25°C		1.0					uAmps
Maximum Full Load Reverse Current Average , Full Cycle .375" (9.5mm) lead length at TL = 100°C	- IR	150	150	200	250	300	uAmps
Maximum Reverse Recovery Time (Note 1)	trr	200					nSec

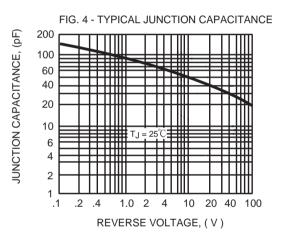
NOTES: 1. Test Conditions: IF = 1.0A, VR = 30V

RATING AND CHARACTERISTIC CURVES (RL850 THRU RL856)









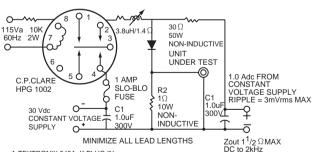
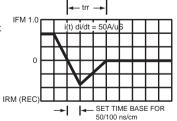


FIG. 5 - TEST CIRCUIT DIAGRAM AND REVERSE RECOVERY TIME CHARACTERISTIC



A-TEKTRONIX 545A. K PLUG IN PRE AMP P6000 PROBE OR EQUIVALENT R2-TEN-1W 10 Ω % CARBON CORE R1-ADJUSTED FOR 1.4ΩBETWEEN POINT 2 OF RELAY AND RECTIFIER INDUCTIVE = 3.8uH

IN PARALLEL

 $T_A = 25 + 10^{\circ}C$ FOR RECTIFIER